

How to use Sparx Maths Homework

Summary: What you need to do

- Log in to Sparx Maths homework from a computer or tablet at home
- Answer the questions your teacher has set you on your compulsory homework task
- If you have tried to answer a question and you are stuch use the videos to help you
- Always try the first attempt at each question without ar help

Student Guidance Video			arx Maths omework
w Students			
Fill in your details below to create your a	account		
		1	Gotob
Your first name:		1.	Go to <u>h</u> Studen
Your first name: Olivia		1. 2.	
			Studen
Olivia		2.	Studen Type in
Olivia Your last name:		2. 3.	Studen Type in Click ne
Olivia Your last name: Newton-John	-	2. 3. 4.	Studen Type in Click ne Fill in yo
Olivia Your last name: Newton-John Your date of birth:	•	2. 3. 4. 5. 6.	Studen Type in Click ne Fill in yo Click su

- Go to https://sparx.co.uk/, Click Log In and choose **Student login**
- Type in "Brakenhale School" and click continue
- Click **new user?** At the bottom of the page
- Fill in your First Name, Last Name and Date of Birth
- Click submit and choose an easy to remember password
- Click finish

ou can now log in with your username and password.

⊳) How to log in for Students Video





Your Homework

Once logged in you will be presented with your compulsory Homework

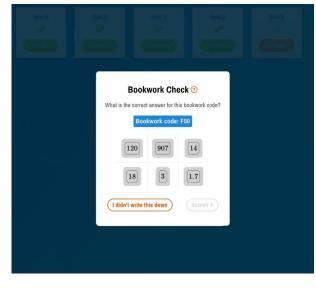
- Click on the orange arrow next to the date and your homework tasks for the week will appear
- Homework will be set on a Wednesday morning and due in the following Tuesday
- XP Boost and Target homework are to be completed as an optional extra

< sparx	Homework	0 XP 📔 🚨 Luka McConnell	MENU
Compulsory 1 new 1 started	You must correctly answer all these questions before we consider your homework to be compl homework contains questions around the topic(s) set by your teacher, plus a smaller number of revisiv recently covered. The questions are tailored to your level of understanding. Homework is due in at 3p	on questions and questions around topics that	
XP Boost	Homework due Wednesday 18th August 3pm	6%	
2 new	KS3 Task 1		20%
Target	KS3 Task 2		New
2 new	KS3 Task 3		New
Practice	KS3 Task		New
using Sparx	KS3 Task 5		New
	KS3 Task 6		New

Bookwork Checks

- Sparx will check that you are writing down your answers
- In Bookwork check you will need to input the answer for that bookwork code.
- It is really important to write down all of your workings and your answer clearly

If you fail the bookwork check, you will have to do the question again!



Even if you got it right the first time!





What does Good Bookwork Look Like?

- Clear titles
- Date
- Workings out
- Answers
- Self Marked
- Bookwork codes
- Do this in the back of your book

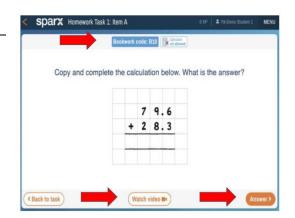
Please do not cross out your wrong answers. We learn from our mistakes!

SPARX Homework.	Tuesday 16th March 2021
Task 1	Task 2
D40 12+13=25	E41 P(yellow)= 3 X
E50 4×3 + 2×5 = 12 + 10 = 22	F51 P(black) = 4
F60 =65 2:3 2=6	
$H70 \frac{1}{14} + \frac{1}{4} = \frac{1}{21} \times$	661 All the marbles are green the probability of choosing
$\frac{1}{390} + \frac{1}{4} = \frac{1}{8} + \frac{2}{8}$	a Purple marble is impossible
=	H71 P(odd) = 3 5
$\begin{array}{r} 401 & 493 \\ + 162 & = 655 \\ \hline 655 \\ \hline \end{array}$	Task 3

Answering your Questions

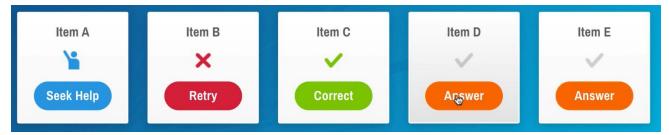
Please make a note of where the following locations are:

- The Bookwork code
- The help video
- Where to answer the questions



Seek Help

- If you answer a question incorrectly three times, the Seek Help icon will automatically appear
- Please contact your main maths teacher directly or attend a help session to get additional support



Please note: You can return and re attempt the question at any time by clicking the seek help icon under the question.

Remember: All tasks must have at least one correct answer if it shows seek help and you do not attempt the question again then it will be marked as incomplete.





Please Remember...

It is really important that your answers are yours and yours alone.

If someone else

- Does the work for you
- Tells you the answers without you having worked them out for yourself
- Helps you too much

You will get homework that is too hard for you!

To help the algorithm get it right for you, please do the following...

- Watch the videos
- Make the first attempt for each question yourself

After the first attempt at each question you may then seek help.

Help Sessions

We offer drop in help sessions at the following times, in room B11:

- Monday Lunchtime
- Tuesday Lunchtime

These sessions enable you to seek help on three occasions before the deadline.

Homework deadline is 11pm Tuesday.

Detentions

Detentions will be set for the following.

- Homework not completed at **100%**
- Homework not completed by the deadline
- Homework that is completed after the deadline

Detentions details:

- Detentions will be on a Wednesday
- Detentions will be **45** Minutes long
- You will be required to stay the full **45** minute duration even if you have completed your homework during this time

Non-attendance of the detention will result in attendance to the Reflection room the following day!



